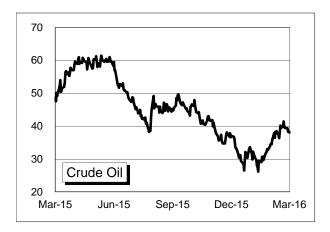
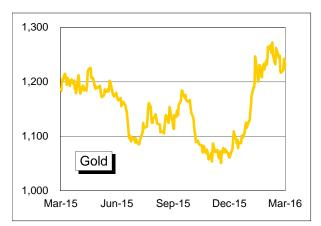


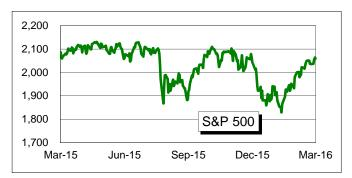
## Market Wrap March 31, 2016 Equity Markets

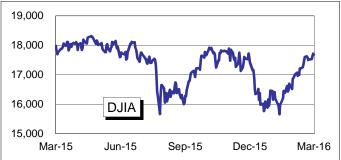
For more information, please contact james.bell@garrisonfinancial.com or call 1 (877) 442-0042.

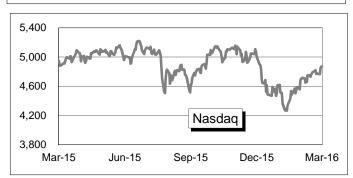
|                          | S&P 500  | DJIA      | Nasdaq   |  |
|--------------------------|----------|-----------|----------|--|
| March 31, 2016           | 2,059.74 | 17,685.09 | 4,869.85 |  |
| One Week Change          | 1.17%    | 0.97%     | 2.02%    |  |
| One Month Change         | 5.73%    | 6.28%     | 6.09%    |  |
| Quarter to Date Change   | 0.77%    | 1.49%     | (2.75%)  |  |
| Year to Date Change      | 0.77%    | 1.49%     | (2.75%)  |  |
| Trailing 12 Month Change | (0.39%)  | (0.51%)   | (0.63%)  |  |









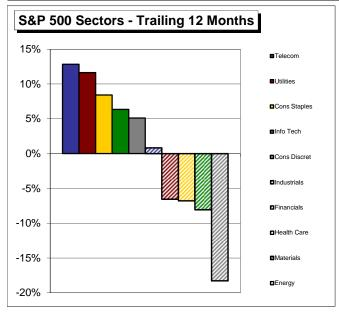


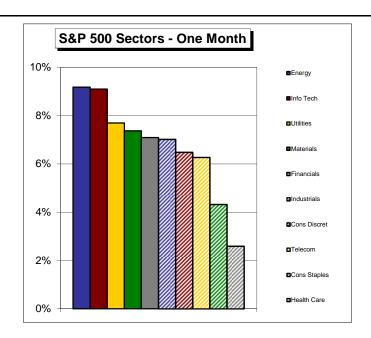
Market Wrap is a publication of Garrison Financial, an SEC registered investment advisory firm. Market Wrap is designed to deliver timely and relevant financial market information and insight to financial planners, investment advisers, and private investors. This publication is not a recommendation to buy or sell securities. Sources include Bloomberg and Garrison Financial research. The information presented is believed to be reliable but accuracy can not be guaranteed. For more information, please visit www.GarrisonFinancial.com or call 1 (888) 442-7637. Copyright 2016, Garrison Financial.

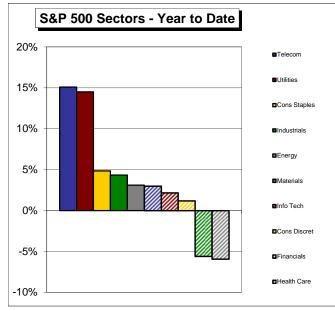


## Market Wrap March 31, 2016 Equity Sectors

For more information, please contact james.bell@garrisonfinancial.com or call 1 (877) 442-0042.







|    | S&P 500 Best and Worst Performers |                    |         |  |  |  |  |
|----|-----------------------------------|--------------------|---------|--|--|--|--|
|    | Month Ending March 31, 2016       |                    |         |  |  |  |  |
| 1. | Chesapeake Energ                  | Oil & Gas-E&P 57.9 |         |  |  |  |  |
| 2. | Murphy Oil Corp                   | Oil & Gas-E&P      | 46.6%   |  |  |  |  |
| 3. | Southwestrn Engy                  | Oil & Gas-E&P      | 39.6%   |  |  |  |  |
| 4. | Devon Energy Co                   | Oil & Gas-E&P      | 39.4%   |  |  |  |  |
| 5. | Columbia Pipeline                 | Pipeline           | 38.3%   |  |  |  |  |
|    |                                   |                    |         |  |  |  |  |
| 1. | Endo Internation                  | Pharma & Biotech   | (32.7%) |  |  |  |  |
| 2. | H&R Block Inc                     | Professional Serv  | (19.7%) |  |  |  |  |
| 3. | CF Industries Ho                  | Agri Chemicals     | (14.0%) |  |  |  |  |
| 4. | Autonation Inc                    | Retail-Auto        | (9.3%)  |  |  |  |  |
| 5. | Allergan Plc                      | Pharma & Biotech   | (7.6%)  |  |  |  |  |

Market Wrap is a publication of Garrison Financial, an SEC registered investment advisory firm. Market Wrap is designed to deliver timely and relevant financial market information and insight to financial planners, investment advisers, and private investors. This publication is not a recommendation to buy or sell securities. Sources include Bloomberg and Garrison Financial research. The information presented is believed to be reliable but accuracy can not be guaranteed. For more information, please visit www.GarrisonFinancial.com or call 1 (888) 442-7637. Copyright 2016, Garrison Financial.

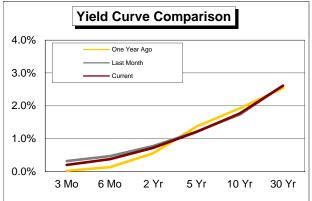


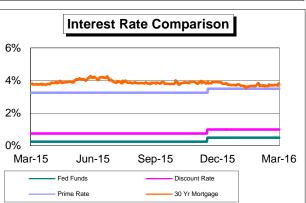
## Market Wrap March 31, 2016

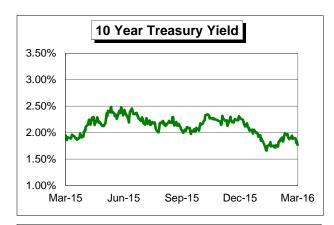
For more information, please contact glenn.atkins@garrisonfinancial.com or call 1 (877) 442-0042.

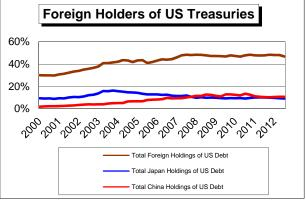
## **Fixed Income Markets**

| U.S. Treasury Bonds            | 3 Mo  | 6 Mo  | 2 Yr  | 5 Yr  | 10 Yr | <b>30 Yr</b> |
|--------------------------------|-------|-------|-------|-------|-------|--------------|
| March 31, 2016                 | 0.20% | 0.38% | 0.72% | 1.21% | 1.77% | 2.61%        |
| One Week Change (bps)          | (8)   | (7)   | (15)  | (17)  | (13)  | (6)          |
| One Month Change (bps)         | (12)  | (9)   | (5)   | (1)   | 3     | (0)          |
| Year to Date Change (bps)      | (1)   | (1)   | (1)   | (56)  | (50)  | (40)         |
| Trailing 12 Month Change (bps) | 18    | 26    | 14    | (20)  | (18)  | 6            |









Market Wrap is a publication of Garrison Financial, an SEC registered investment advisory firm. Market Wrap is designed to deliver timely and relevant financial market information and insight to financial planners, investment advisers, and private investors. This publication is not a recommendation to buy or sell securities. Sources include Bloomberg and Garrison Financial research. The information presented is believed to be reliable but accuracy can not be guaranteed. For more information, please visit www.GarrisonFinancial.com or call 1 (877) 442-0042. Copyright 2016, Garrison Financial.